# **Evolution** undercounter

GLASSWASHERS



# Evolution 425 WS

#### Maidaid **Evolution 425 WS** Features

#### O 2 year warranty

O Polychromatic LCD display and user interface giving uncomplicated machine status updates



- Four button control fascia with special programs button
- Quick release parallel wash & rinse arm design
- O Surface scrap trays supplied as standard
- O Triple wash tank filtration system
- O Internal continuous water softener, breaktank and drain pump as standard
- 3 standard cycle time options with an extensive range of special cycles
- O Cycle times can be tailored to sites requirements
- Comprehensive automatic self-cleaning at end of service
- O Selectable energy saving mode
- Selectable thermostop ensure optimum rinse temperatures
- Full double skinned minimising both acoustic output and reduced heat loss
- Patented dual flow wash pump with soft start
  reducing power consumption whilst retaining wash efficiency
- O Full door seal & door ajar facility
- O Moulded wash tank for easy cleaning
- Moulded rack guide
- Accurate detergent and rinse aid peristaltic dosing pumps as standard
- O Priming and dosing of chemicals enabled from fascia controls



Two 400 x 400mm open cup/glass

racks supplied as standard capable of holding 16 pint glasses.

Additional baskets can be purchased at point of order: **Q902325B** 

#### For additional information contact our Sales Team on T: 0345 130 8070 E: sales@maidaid-halcyon.co.uk or visit www.maidaid.co.uk

# **Evolution** undercounter

Evolution **425** WS





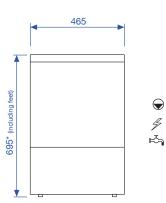
#### Technical Data

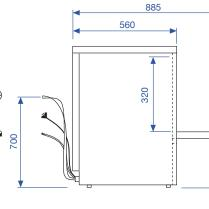
Dimensions (W x D x H)	mm	465 x 560 x 690 + Feet
Feet height	mm	5-15
Rack size	mm	400 x 400
Maximum useable height	mm	295
Door opening	mm	320
Theoretical productivity	Racks/h	40
Effective productivity	Racks/h	30*
*Allowing 30 seconds for reloading		

Cycle times may vary depending on local conditions/services

Wash tank element	kW	1.4	
Boiler element	kW	2.6	
Wash pump	kW	0.18	
Tank capacity	L	8	
Noise emission	dB	≤ 55	
Packaging Specs			
Gross weight	Kg	53	
Cubic volume	m <sup>3</sup>	0.30	
Dim. (W x D x H)	mm	560 x 660 x 870	

#### Installation Diagram – All services must be within 1 meter

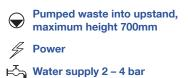




#### Power Supply

Installed power	AMP	kW	
230V – 50Hz – 1N	13*	2.9	

\*Supplied with 13A moulded plug and lead



\*Height-adjustable feet + 10mm

# Water Connection

Inlet water pressure	Bar	2 to 4
Flow rate L/Min	L/Min	6
Water inlet temp	°C	10 to 50
Water connection	BSP	3⁄4"
Waste connection	Ø	Int 19/ext 24

### Cycle Information

310\* \_\_\_\_\_ (including feet)

Number of standard cycles		3
Standard cycles times	Sec	90/120/150 – adjustable
Special cycle		ProCold, ProPlate & ProNew
Self-cleaning cycle		Yes
Water consumption per cycle	L	From 1.1
Wash temperature	°C	60 – adjustable
Rinse temperature	°C	65 – adjustable

For additional information contact our Sales Team on

T: 0345 130 8070 E: sales@maidaid-halcyon.co.uk or visit www.maidaid.co.uk